

The Research Data Support Landscape: Findings from a National Inventory of University Services

Dylan Ruediger

Program Manager, Ithaka S+R

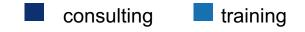
Dec 12, 2023

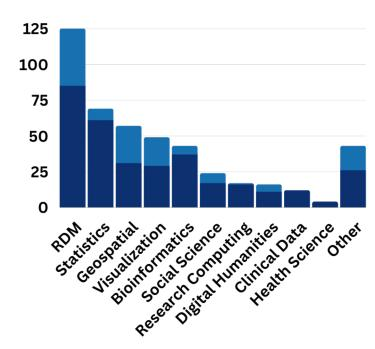
Methodology

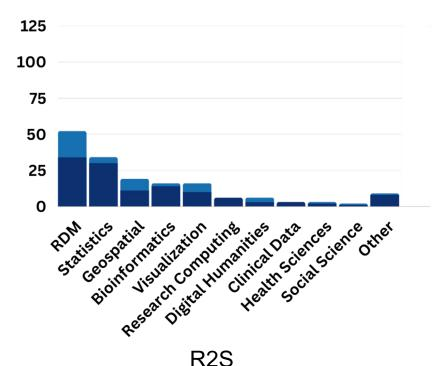
- Sample: 120 U.S. colleges and universities (40 R1 schools, 40 R2 schools, 40 Baccalaureate liberal arts institutions) plus 8 institutional members of the Canadian Association of Research Libraries.
- Instrument: A basic qualtrics survey divided into the following sections:
 Library, IT, Research Office, Academic Department, Medical School and "Other".
- Each section included a matrix table akin to the image below, and a notes section.

	General Data Management	Statistics	Social Science emphasis	Digital Humanities emphasis	Health Sciences emphasis	Geospatial	STEM emphasis	Visualization	Other
Consulting									
Training									

What services are offered?

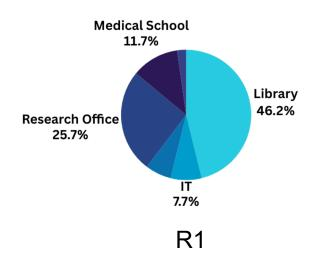


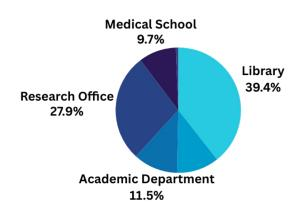




R1S R2S

Where are services located?





R2



Coming in early 2024

- The distribution of research data services at CARL institutions and Baccalaureate institutions.
- Detailed breakdown of subjects and formats of research data services by unit.
- The distribution of research computing and data repositories.